## ALTEO LIMITED AND ITS SUBSIDIARIES FOR THE PERIOD ENDED DECEMBER 31 2022

"Alteo's continuing operations post strong growth in revenue and maintain higher profitability into the second quarter"

## GROUP CONDENSED STATEMENT OF PROFIT OR LOSS AND OTHER COMPREHENSIVE INCOME

	3 months to 31 Dec 22	3 months to 31 Dec 21	6 months to 31 Dec 22	6 months to 31 Dec 21
	Rs 000	Rs 000	Rs 000	Rs 000
Continuing operations				
REVENUE	1,214,953	1,167,464	2,880,251	2,174,351
Normalised earnings before interest, taxation, depreciation and amortisation	126,839	293,797	672,528	699,380
Other income and expenses	28,450	(1,967)	44,439	25,315
Earnings before interest, taxation, depreciation and amortisation	155,289	291,830	716,967	724,695
Depreciation, amortisation and release of deferred income	(88,623)	(85,178)	(176,413)	(167,726)
Earnings before interest and taxation	66,666	206,652	540,554	556,969
Finance costs	(22,045)	(32,767)	(58,034)	(73,700)
Share of results of joint ventures & associates	13,992	15,899	22,820	10,906
Profit before taxation	58,613	189,784	505,340	494,175
Taxation	(14,785)	(21,142)	(30,654)	(32,537)
Profit for the period from continuing operations	43,828	168,642	474,686	461,638
Profit from discontinued operations		492,490	544,501	884,018
Profit for the period	43,828	661,132	1,019,187	1,345,656
Other comprehensive income/(loss) for the period	13,093	46,393	(4,856)	45,158
Total comprehensive income for the period	56,921	707,525	1,014,331	1,390,814
Profit attributable to:				
- Equity holders	26,583	320,562	638,913	728,293
- Non-controlling interests	17,245	340,570	380,274	617,363
	43,828	661,132	1,019,187	1,345,656
Total comprehensive income attributable to:				
- Equity holders	39,676	351,475	644,805	762,705
- Non-controlling interests	17,245	356,050	369,526	628,109
	56,921	707,525	1,014,331	1,390,814
Earnings per share Rs	0.08	1.01	2.01	2.29
Dividend per share Rs	0.30	0.35	0.30	0.35

### **GROUP CONDENSED STATEMENT OF CHANGES IN EQUITY**

At 1 July 2022
Total comprehensive income for the period
Change in ownership without loss in control
Distribution to equity holders
Reduction in share capital of subsidiary
Dividend
At 31 December 2022
At 1 July 2021
Total comprehensive income for the period
Change in ownership without loss in control
Dividend
At 31 December 2021

Attributable	Non-	Total
to Equity holders	controlling interests	equity
Rs'000	Rs'000	Rs'000
Rs 000	Rs 000	Rs 000
17,565,804	1,747,076	19,312,880
644,805	369,526	1,014,331
28,252	(28,252)	-
(1,175,841)	(1,562,577)	(2,738,418)
-	(8,884)	(8,884)
(45,331)	(14,690)	(60,021)
17,017,689	502,199	17,519,888
17,009,402	1,651,147	18,660,549
762,705	628,109	1,390,814
(90,581)	(40,058)	(130,639)
(111,472)	(211,518)	(322,990)
17,570,054	2,027,680	19,597,734

## **GROUP CONDENSED STATEMENT OF FINANCIAL POSITION**

Α	SSETS EMPLOYED
N	Ion-current assets
Р	roperty, plant and equipment and right-of-use assets
lr	nvestment properties
lr	ntangible assets
lr	nvestment in joint ventures & associates
F	inancial assets at fair value through OCI
D	eferred tax assets and other non current receivables
С	Current assets
Α	ssets classified as held for distribution
Т	OTAL ASSETS
Е	QUITY AND LIABILITIES
S	hareholders' interests
Ν	lon-controlling interests
Ν	lon-current liabilities
С	Current liabilities
L	iabilities directly associated with assets classified as held for distribution
T	OTAL EQUITY AND LIABILITIES
Ν	let interest-bearing debt
	let asset value per share
I١	lumber of shares in issue

14,776,362	14,778,267
2,903,707	2,883,047
968,147	968,147
75,492	68,601
4,364	4,364
979,111	39,998
19,707,183	18,742,424
2,868,073	3,171,596
-	10,112,648
22,575,256	32,026,668
17,017,689	17,565,804
502,199	1,747,076
3,347,623	3,583,177
1,707,745	2,385,396
	6,950,215
22,575,256	32,026,668
1,223,875	6,474,113
53.43	55.15
318,492,120	318,492,120

Net cash flow from operating activities
Net cash flow from/(used in) investing activities
Net cash flow used in financing activities
Net increase in cash and cash equivalents
Cash and cash equivalents at July 1,
Cash and cash equivalents at December 31

Unaudited 31 Dec 22	Unaudited 31 Dec 21
Rs 000	Rs 000
1,077,604	1,174,769
402,077	(631,343)
(865,600)	(342,574)
614,081	200,852
(530,296)	(429,675)
83,785	(228,823)

Rs

No

# **GROUP SEGMENTAL INFORMATION**

		1201.	Jiiu C		1 10111/ (1000)				
	Unaudited 3 months to 31 Dec 22	Unaudited 3 months to 31 Dec 21	Unaudited 6 months to 31 Dec 22	Unaudited 6 months to 31 Dec 21	Unaudited 3 months to 31 Dec 22	Unaudited 3 months to 31 Dec 21	Unaudited 6 months to 31 Dec 22	Unaudited 6 months to 31 Dec 21	
	Rs 000								
Cluster analysis									
Agro-business	653,024	782,148	1,713,607	1,571,831	(55,709)	62,683	253,599	325,431	
Energy	359,737	182,437	585,146	336,415	(3,706)	17,329	26,101	45,559	
Property	246,019	246,159	679,244	338,173	103,243	88,630	194,986	90,649	
Consolidation adjustments	(43,827)	(41,280)	(97,746)	(72,068)	-	-	-		
	1,214,953	1,169,464	2,880,251	2,174,351	43,828	168,642	474,686	461,639	
Sugar (East Africa) (discontinued operations)					-	492,490	544,501	884,017	
					43,828	661,132	1,019,187	1,345,656	
Country analysis									
Mauritius	1,214,953	1,169,464	2,880,251	2,174,351	43,828	168,642	474,686	461,639	
Tanzania (discontinued operations)					-	446,611	445,695	839,412	
Kenya (discontinued operations)					_	45,879	98,806	44,605	
					43,828	661,132	1,019,187	1,345,656	

### **GROUP HIGHLIGHTS FOR THE SEMESTER**



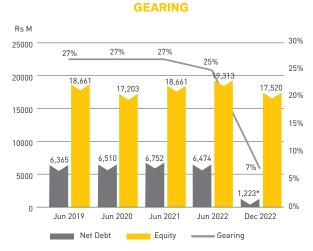
**REVENUE** 





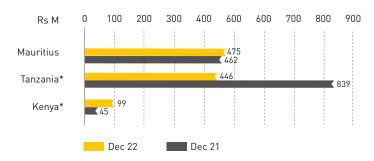
**PAT** 

**EBITDA** 

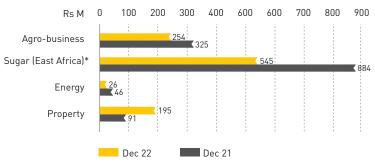


\*The reduction in net debt from June to December is mainly due to the transfer of Rs 4.6 bn debt of the East African operations to MIWA Sugar Limited.

### PROFIT/(LOSS) FOR THE SEMESTER ALLOCATED BY COUNTRY



### PROFIT FOR THE SEMESTER ALLOCATED BY CLUSTER



\*FY22/23 numbers include results for period 1 Jul 22 to 30 Sep 22 as the East African assets were transferred to MIWA Sugar Limited from 1 Oct 22

## **FINANCIAL PERFORMANCE REVIEW**

 $Note: Alteo\ completed\ its\ restructuring\ into\ two\ distinct\ listed\ groups\ in\ the\ second\ quarter\ and\ all\ East\ African\ operations\ (up\ until\ Q1\ of\ FY22/23)$ are recorded as discontinued operations (see note below).

Alteo's continuing operations saw encouraging revenue growth of Rs 706m to reach Rs 2.9bn for the half year ending December 2022. This was driven by a higher price of sugar, albeit curtailed by a reduced tonnage of cane harvested and crushed. Income from the property cluster also saw significant growth for the period with recovering resort and golf operations as well as part of the Mont Piton 2 residential programme sales being recorded in the current financial year. Revenue from energy operations was also up due to the higher price of coal.

Normalised EBITDA fell by Rs 27m to Rs 672m on account of ongoing inflationary pressures on operational costs, especially inputs and freight.  $Corresponding \ profit however \ grew \ by \ Rs \ 13m \ to \ Rs \ 475m, driven \ largely \ by \ the \ flow-through \ impact \ of \ higher \ property \ sales \ and \ reduced \ finance$ costs following a material debt repayment and restructuring. This improved performance also had to contend with significant drag from lower profitability in agro-business and energy activities on account of higher production costs.

The net bottom line of Rs 1bn includes discontinued operations which stopped at Q1 for the current financial year. Comparatives for last year include results from two quarters.

The movement in shareholder and non-controlling interests on the statement of financial position reflects the restructuring of the East African operations. This also resulted in the removal of assets and liabilities held for distribution and the recognition of Rs 950m of receivables in relation to a debt transfer

Sugar prices maintain revenue growth despite lower production, with inflationary pressures denting profitability

The cluster benefitted from higher sugar prices (Rs 6k per tonne higher) which boosted revenue by 9% to Rs 1.7bn across its agricultural and milling operations, despite a significant fall in production. Ongoing inflationary pressures, as well as the reduced cane tonnage, meant that profitability was significantly dented with the cluster recording a swing in profitability of Rs 118m in Q2 and ending the semester Rs 72m lower than last year at Rs 254m.

# Reduced bagasse availability and a switch to coal reduce profitability for the cluster

Energy production remains steady with 91 GWh exported to the grid, roughly on par with last year. In line with the poorer cane harvest, reduced availability of bagasse meant a switch to coal for production. Due to the plant's lower efficiency on coal, this higher use of coal saw profitability decrease by 43% to Rs 26m.

Delivery of residential sales and recovering operations boost revenue and profitability

As disclosed in Q1, the Property cluster benefitted from the tail end of the Mont Piton 2 residential deliveries and recovering tourism (in its resort and golf operations) to post a material growth in revenue of Rs 341m to Rs 679m. Profitability also rose by Rs 104m to Rs 195m including the flow-through impact of enhanced revenue from operations and gains on disposal of bulk land sales.

# **OUTLOOK**

The Group's property operations continue to show significant promise, but Agro-business and Energy operations are expected to see cost challenges endure into the second semester

The Group's property operations remain focused on converting the healthy demand of high-end residential properties at Anahita. The Group will also pivot its expertise into the active marketing of the Anahita Beau Champ smart city project, due to begin in the second half of the financial year. Several key projects have been identified to contribute to the continued sustainable development of the East and these will be announced in due

With the reduced tonnage of cane harvested this year, profitability in the agro-business and energy clusters will continue to be impacted by cost pressures, however, management remains committed to optimise its operations in order to cushion these effects.

# **RESTRUCTURING UPDATE**

Alteo completed its restructuring in Q2 with all East African operations now included under a separate listed entity (Miwa Sugar Limited). Shareholders should refer to the relevant communiques issued to the market by both groups for further detail.

# By Order of the Board

13 February 2023

Notes: The condensed financial statements for the 6 months ended December 31, 2022 are unaudited and have been prepared using the same accounting policies as the audited statements for the year ended June 30, 2022.

This notice is issued pursuant to SEM Listing Rules 11.3 and 12.20.

The Board of Directors of Alteo Limited accepts full responsibility for the accuracy of the information contained in these condensed financial statements.

